EARNING REPORT 2022 FPT CORPORATION



This document has been prepared by FPT Corporation and its subsidiaries for the purpose of setting out certain information in respect of FPT's business activities in the period stated. This document may contain forward-looking statements that reflect management's current view with respect to the future development of FPT Corporation, as well as its subsidiaries. The outlook is based on estimates and expectations that we have made on the basis of all the information we have at this point in time. In addition, such forward-looking statements are subject to risks and uncertainties, which may cause actual results to differ materially.

The document is intended for the reference of the specified recipients only. It is strictly forbidden to share or distribute this document or any part thereof in any form or manner without a prior consent of FPT Corporation.

Contact: Investor Relations Office Email: ir@fpt.com.vn

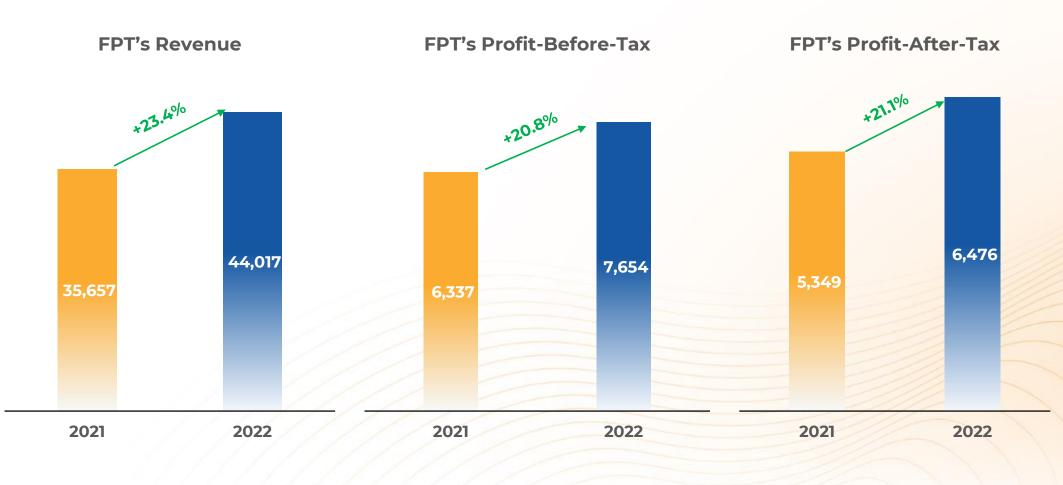




FINANCIAL PERFORMANCE IN 2022

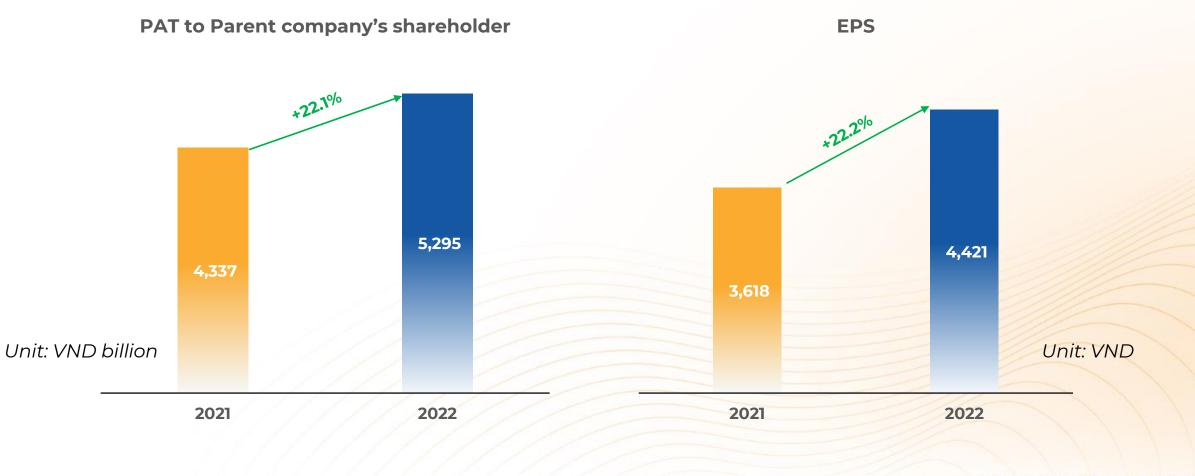
Unit: VND billion

FPT's business performance in 2022 continue to grow at 20%+ rate, achieving 104% of the revenue target and 100% of the profit target.



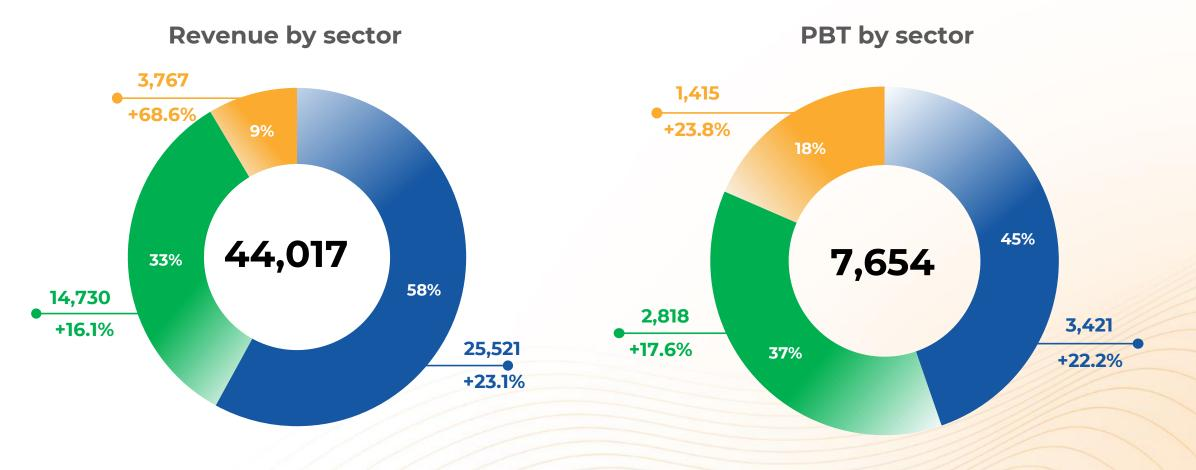


...aiming towards creating value and ensuring interest for our Shareholders



PERFORMANCE BY BUSINESS SECTOR

Unit: VND billion



Technology Telecommunication Education, Investment & Others

Technology Telecommunication Education, Investment & Others



PERFORMANCE BY BUSINESS SEGMENT

Unit: VND billion

GLOBAL IT SERVICES

18,935 (+30.2%) Revenue **2,987** (+23.3%) PBT

DOMESTIC IT SERVICES

6,586 (+6.3%) Revenue 434 (+15.3%) PBT

TELECOM SERVICES

13,954 (+15.5%) Revenue **2,508** (+18.4%) PBT

ONLINE ADVERTISING

775 (+27.6%) Revenue 309 (+12%) PBT EDUCATION, INVESTMENT AND OTHERS **3,767** (+68.6%) Revenue **1,415** (+23.8%) PBT

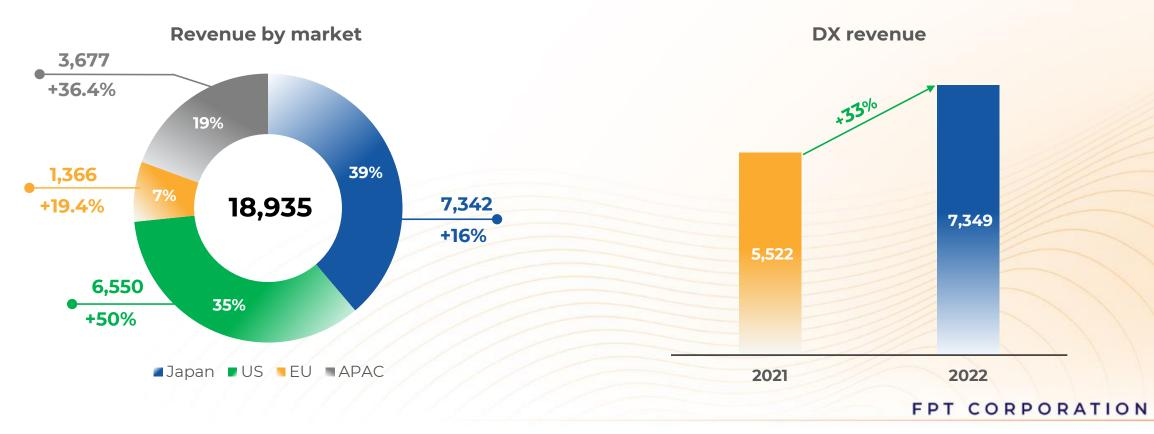


GLOBAL IT SERVICES RECORDED HIGH GROWTH RATE

Unit: VND billion

Revenue continued to increase in all markets, especially in the US (+50%) and APAC (+36.4%). Japan market posted strong growth in the 2nd half of 2022, result in the overall growth of 16% YoY (+30% JPY-based revenue growth).

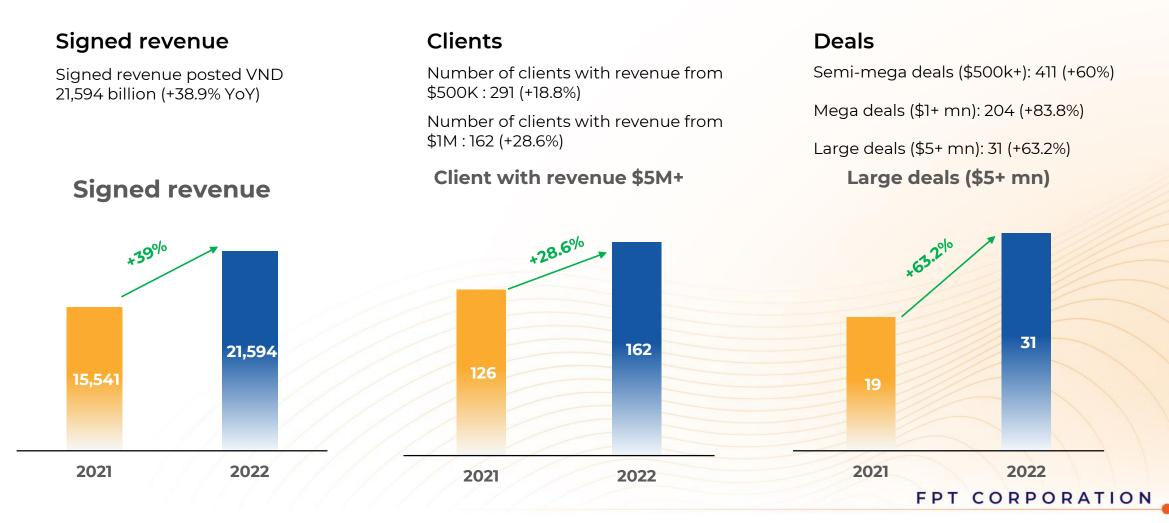
Revenue from Digital Transformation reached **VND 7,349 billion**, up by **33%** YoY, focusing on new technologies such as Cloud Computing, Artificial Intelligence/Data Analytics, ...





Unit: VND billion

With increased capabilities, FPT recorded various orders from global clients, including **31 projects with a** scale of over 5 million USD (+63% YoY), signed revenue reached **\$1 billion**, or VND 21,594 billion +38.9% YoY)





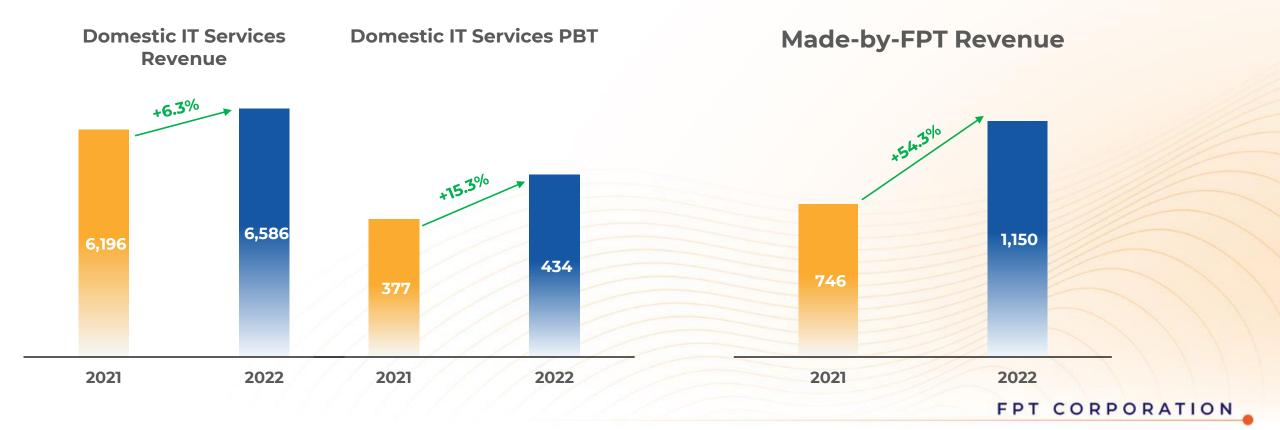
Unit: VND billion

Domestic IT Services maintain positive growth

Domestic IT Services reached VND 6,586 billion (+6% YoY) in revenue and VND 434 billion (+15.3% YoY).

Made-by-FPT: Continue strong growth momentum

Made-by-FPT products recorded VND 1,150 billion in revenue, up by 54.3% YoY.



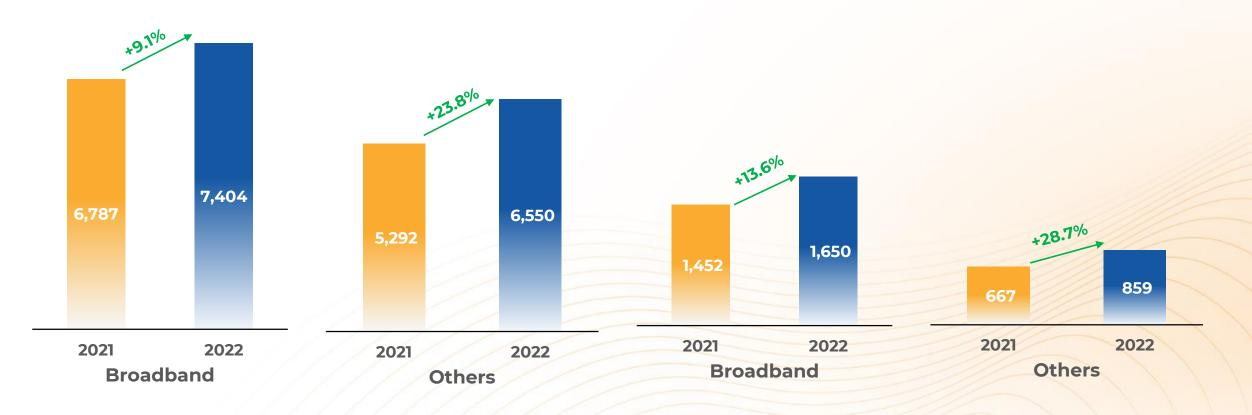
TELECOM SERVICES: EXPANDED PROFIT MARGIN

Đơn vị: tỷ đồng

Telecom services revenue recorded double digit growth **(+15.5%), reached VND 13,954 billion**. Profit margin expanded from 17.5% to 18% thanks to profit growth from PayTV segment.

Revenue by business lines

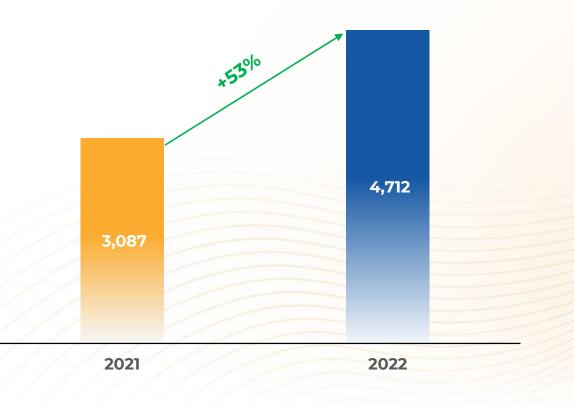
PBT by business lines





Unit: VND billion

The education segment continued to see strong revenue growth of **53%**, reaching **VND 4,712 billion**. The year 2022 also saw FPT Education surpassed the Mega milestone with 100,000+ full-time-equivalent students.



Education Revenue