

FPT CORPORATION EARNING REPORT H1/2021





This document has been prepared by FPT Corporation and its subsidiaries for the purpose of setting out certain information in respect of FPT's business activities in the period stated. This document may contain forward-looking statements that reflect management's current view with respect to the future development of FPT Corporation, as well as its subsidiaries. The outlook is based on estimates and expectations that we have made on the basis of all the information we have at this point in time. In addition, such forward-looking statements are subject to risks and uncertainties, which may cause actual results to differ materially.

The document is intended for the reference of the specified recipients only. It is strictly forbidden to share or distribute this document or any part thereof in any form or manner without a prior consent of FPT Corporation.

Contact:

Investor Relations Office

Email: <u>ir@fpt.com.vn</u>





FINANCIAL PERFORMANCE IN H1/2021

Unit: VND Billion

REVENUE

16,228

+19.2% YoY

PROFIT BEFORE TAX

2,936

+20.9% YoY

PROFIT AFTER TAX (PAT)

2,410

+19.3% YoY

PAT TO PARENT COMPANY'S SHAREHOLDER

1,906

+17.2% YoY

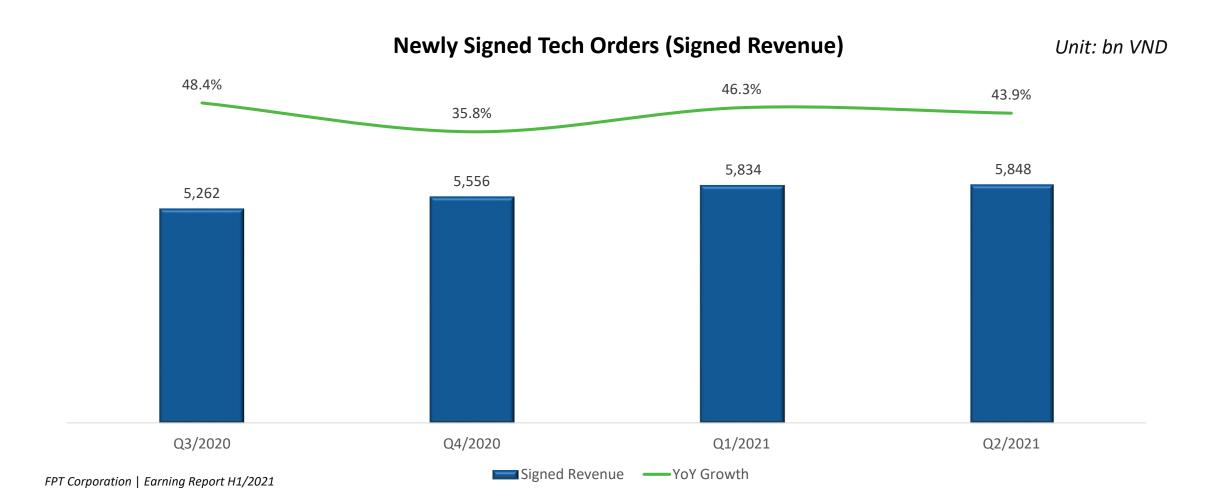
EPS (VND)

2,107

+16.7% YoY

IT INVESTMENT CONTINUED TO RISE

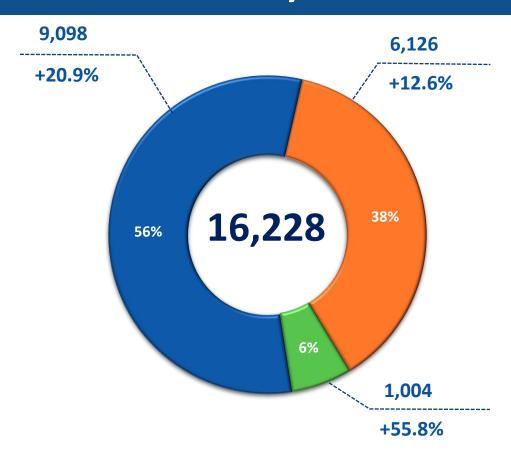
Technology project orders continue to grow for both domestic and global market with significant increase in the domestic market, signaling strong demand for digital transformation in Vietnam



PERFORMANCE BY BUSINESS SECTOR

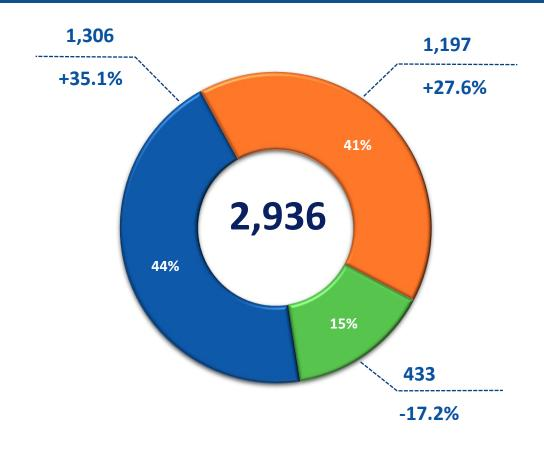
Unit: VND Billion

Revenue by sector



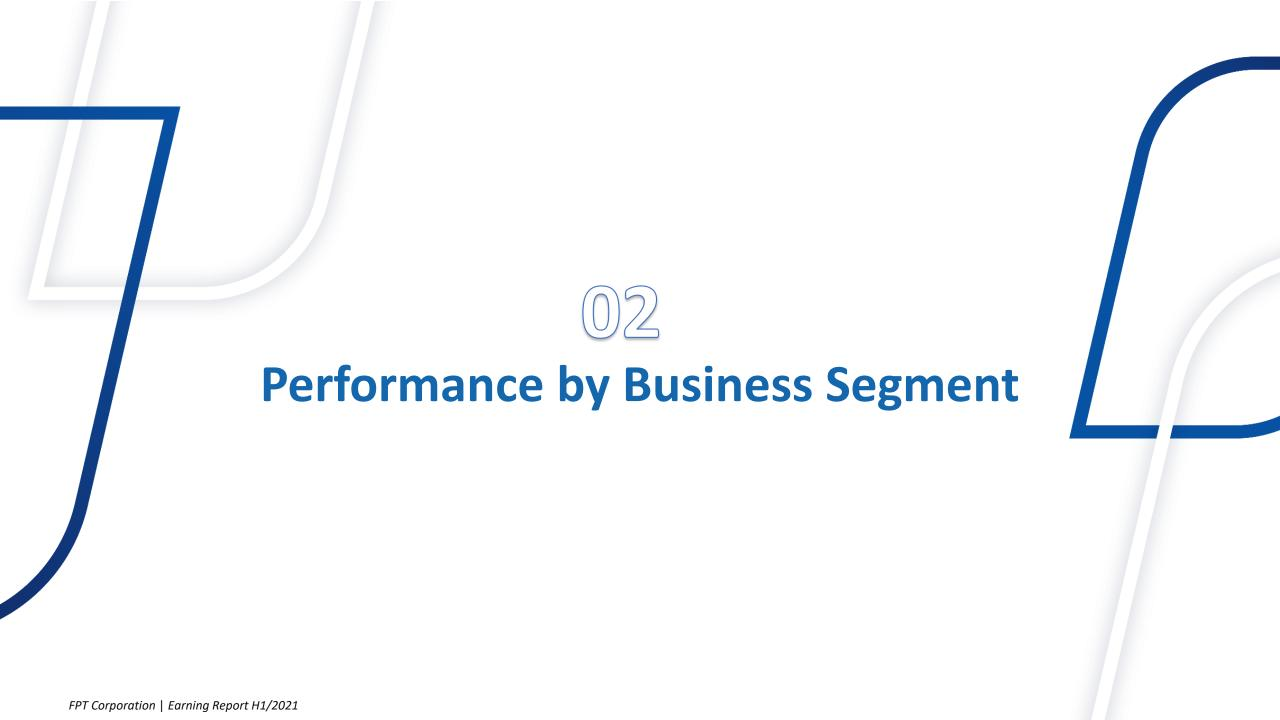


PBT by sector



■ Technology
■ Telecom
■ Education, Investments, Others

Unit: VND Billion





H1/2021 PERFORMANCE BY SEGMENT

Unit: VND Billion

GLOBAL IT SERVICES

6,683 (+15.0%) in Revenue

1,061 (+18.4%) in PBT

DOMESTIC IT SERVICES

2,415 (+40.7%) in Revenue

246 (+245.1%) in PBT

TELECOM SERVICES

5,847 (+12.1%) in Revenue

1,069 (+28.2%) in PBT

ONLINE ADVERTISING

279 (+26.0%) in Revenue

128 (+22.2%) in PBT

EDUCATION, INVESTMENTS, AND OTHERS

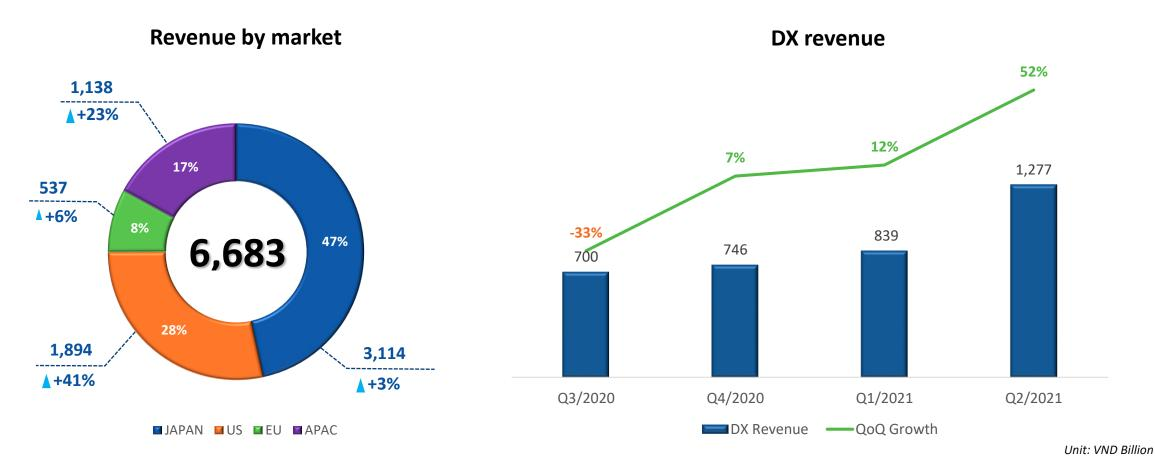
1.004 (+55.8%) in Revenue

433 (-17.2%) in PBT



GLOBAL IT SERVICES: IMPROVEMENT ACROSS THE BOARD

- Revenue accelerated across all markets with strong growth in the USA (+41%) thanks to strong demand from large scale clients
- DX revenue continues to improve with Q2/2021 results increased 22% YoY and 52% compared to Q1/2021. DX revenue for the first half of the year recorded VND 2,116 billion, up 19.3% YoY thanks to high growth rates in Low Code, Cloud, and Blockchain technology





GLOBAL IT SERVICES: 11 LARGE DEALS (\$5M+)

As FPT improves both capacity and capabilities, the firm receives strong demand from international clients with 11 large deals having the size of more than \$5 million each



Signed Revenue

 Signed Revenue for H1/2021 posted VND 8,342 (+36.8%)



Clients

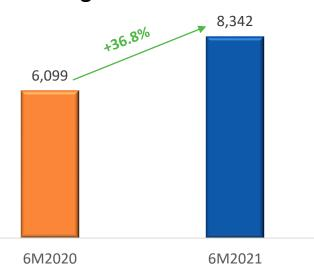
- Number of clients with revenue from \$500k: 125 (+4.2%%)
- Number of clients with revenue from \$1 million: 58 (-10.8%)
- → Clients' merger and restructuring consolidate the number



Deals

- Semi-mega deals (\$500k+): 139 (+41.8%)
- Mega deals (\$1 mn+): 50 (+25%%)
- Large deals (\$5 mn+): 11 (+450%)

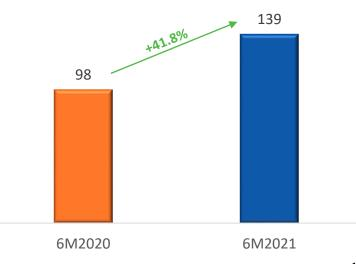




Clients (+\$500K)



Semi-mega deals



FPT Corporation | Earning Report H1/2021

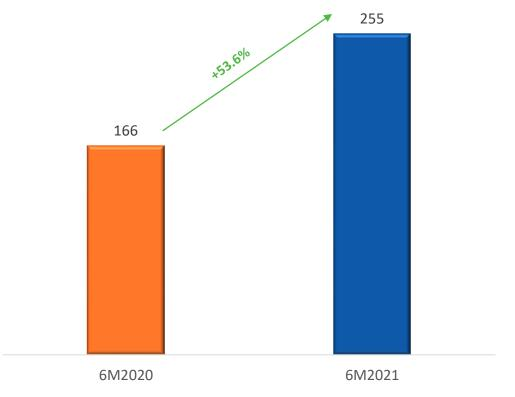


TECHNOLOGY ACTIVITY: HIGHLIGHTS IN PRODUCT DEVELOPMENT

MADE-BY-FPT: ACCELERATING GROWTH FOR REVENUE

Made-by-FPT Software products recorded VND 255 billion in revenue, up 53.6% YoY.

Made-by-FPT Revenue



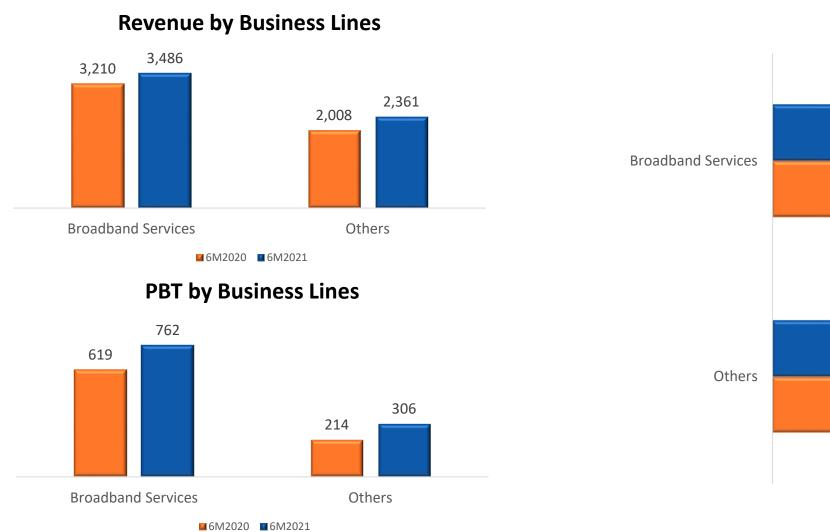
BASE.VN: STRATEGIC INVESTMENT IN SAAS

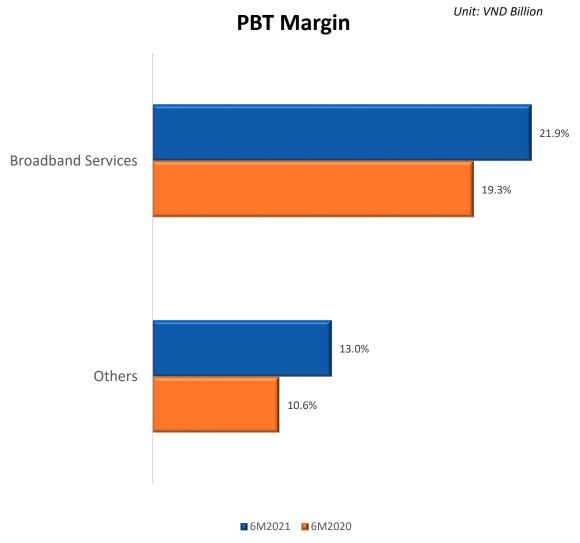
- Recognizating the potential of SaaS market for SME in Vietnam, FPT acquired the majority stake in Base.vn
- Base.vn is expected to accelerate its growth, having strong synergy with FPT's current business lines



TELECOM SERVICES: IMPROVED PROFIT MARGIN

With a rise in PayTV's profit, along with the pause in capital expenditure in new facilities due to the current pandemic situation, PBT margin of Telecom services continued to improve







EDUCATION SECTOR: DEMAND FOR IT EDUCATION INCREASES

Revenue from Education sector increased 53% to VND 1,362 billion in H1/2021.

Education Revenue

