

# FPT CORPORATION EARNING REPORT Q1/2021





This document has been prepared by FPT Corporation and its subsidiaries for the purpose of setting out certain information in respect of FPT's business activities in the period stated. This document may contain forward-looking statements that reflect management's current view with respect to the future development of FPT Corporation, as well as its subsidiaries. The outlook is based on estimates and expectations that we have made on the basis of all the information we have at this point in time. In addition, such forward-looking statements are subject to risks and uncertainties, which may cause actual results to differ materially.

The document is intended for the reference of the specified recipients only. It is strictly forbidden to share or distribute this document or any part thereof in any form or manner without a prior consent of FPT Corporation.

-----

#### **Contact:**

**Investor Relations Office** 

Email: <u>ir@fpt.com.vn</u>





# FINANCIAL PERFORMANCE IN Q1/2021

**Unit: VND Billion** 

**REVENUE** 

7,586

+14.4% YoY

**PROFIT BEFORE TAX** 

1,397

+22.3% YoY

**PROFIT AFTER TAX (PAT)** 

1,151

+22.8% YoY

PAT TO PARENT COMPANY'S SHAREHOLDER

906

+21.3% YoY

EPS (VND)

1,156

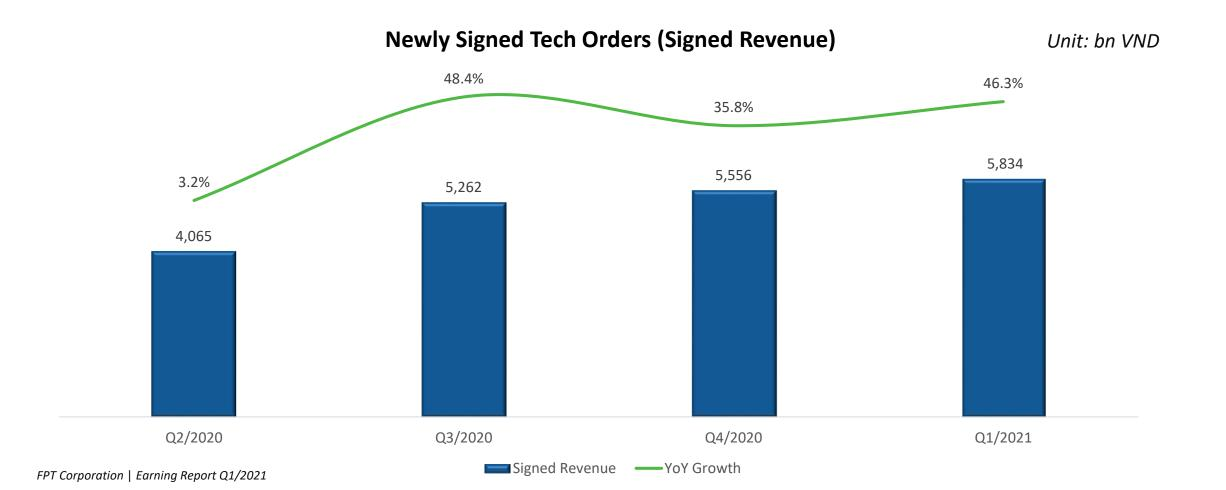
+20.8% YoY



# IT INVESTMENT CONTINUED TO RISE

• In the beginning of 2021, major clients who have signed agreements with FPT at the end of last year started to send in orders for IT projects.

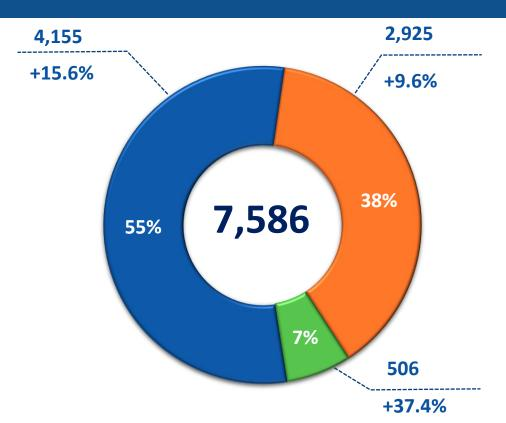
Hence, the newly signed orders (signed revenue) for both domestic and global market have increased significantly. FPT expected to realize the revenue in the upcoming quarters.



# PERFORMANCE BY BUSINESS SECTOR

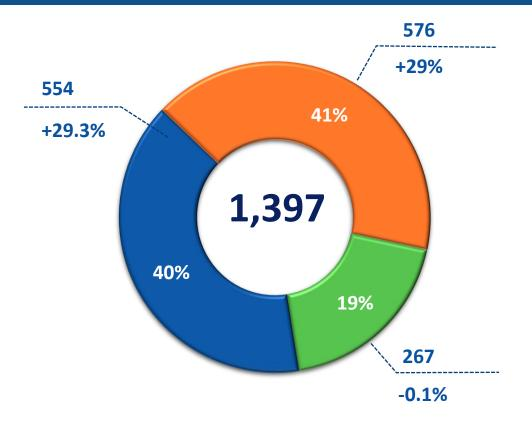
Unit: VND Billion





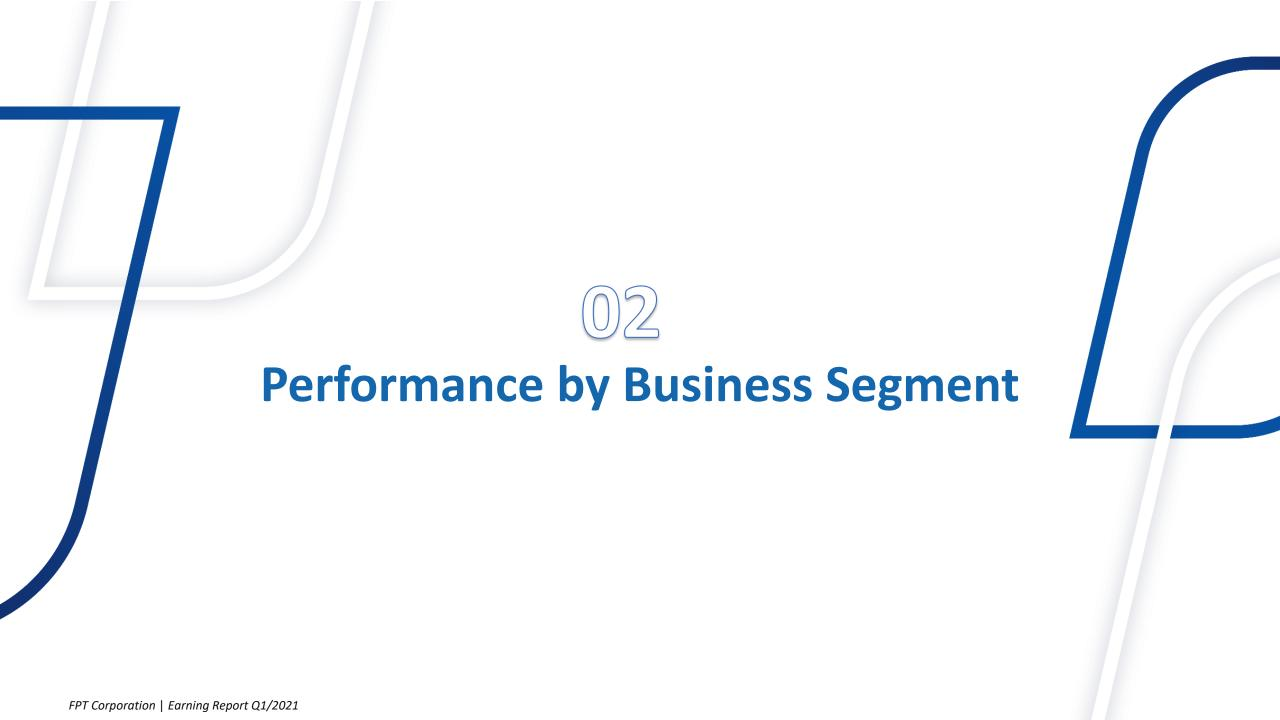
■ Technology ■ Telecom ■ Education, Investments, Others

# **PBT** by sector



■ Technology ■ Telecom ■ Education, Investments, Others

Unit: VND Billion





# Q1/2021 PERFORMANCE BY SEGMENT

Unit: VND Billion

#### **GLOBAL IT SERVICES**

3,169 (+9.6%) in Revenue

495 (+16.4%) in PBT

#### **DOMESTIC IT SERVICES**

986 (+40.1%) in Revenue

**59** (+1,828.7%) in PBT

#### **TELECOM SERVICES**

2,804 (+9.3%) in Revenue

**524** (+30.7%) in PBT

#### **ONLINE ADVERTISING**

**121** (+18.1%) in Revenue

**52** (+14.1%) in PBT

# EDUCATION, INVESTMENTS, AND OTHERS

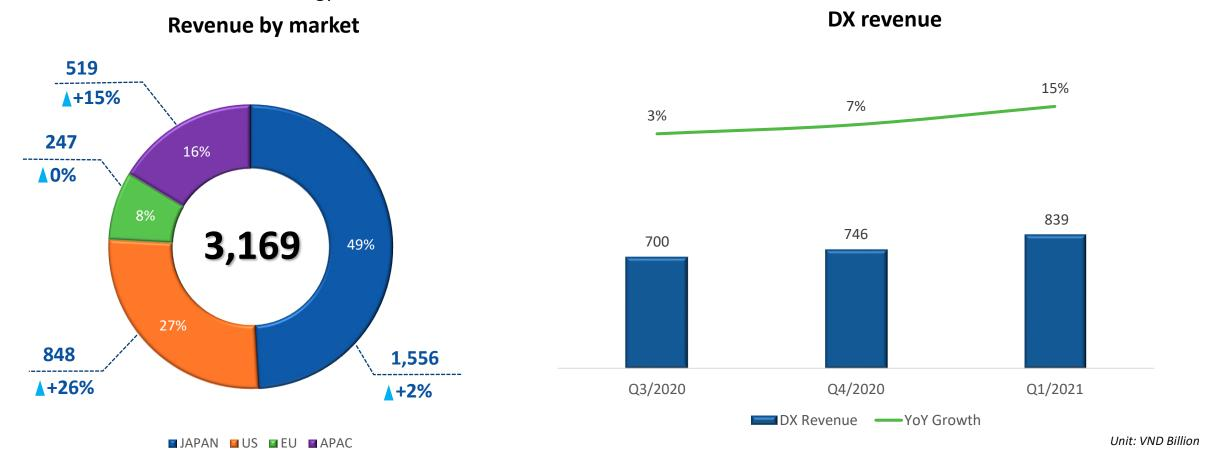
506 (+37.4%) in Revenue

**267** (-0.1%) in PBT



# **GLOBAL IT SERVICES: HIGH GROWTH IN US MARKET**

- Thanks to the focus on high value added services and the improvement in employees' productivity, PBT margin of Global IT services has improved from 14.7% in Q1/2020 to 15.6% in Q1/2021.
- The signed revenue from major clients in the US at the end of 2020 started to be realized in Q1/2021. Digital transformation (DX) revenue from new technology like AI, Cloud, Blockchain... continues to advance.





# **GLOBAL IT SERVICES: 04 LARGE DEALS (\$5M+)**

In the first quarter of 2021, FPT received multiple orders from global clients to implement digital transformation projects. There were 04 projects with the size larger than \$5 million in this quarter, compared to 02 in the same period of 2020.



#### Signed Revenue

 Signed Revenue for Q1/2021 posted VND 4,489 (+43%)



#### Clients

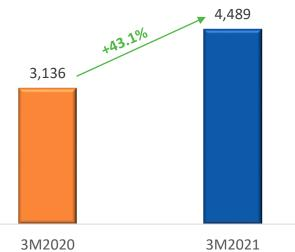
- Number of clients with revenue from \$500k: 62 (-4.6%%)
- Number of clients with revenue from \$1 million: 21 (+16.7%)



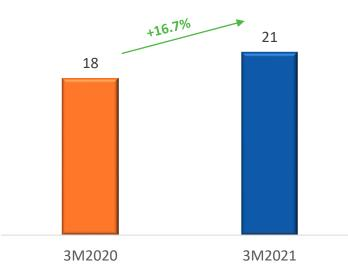
#### **Deals**

- Semi-mega deals (\$500k+): 78 (+27.9%)
- Mega deals (\$1 mn+): 28 (-3.4%)
- Large deals (\$5 mn+): 04 (+100%)





#### Clients (+\$1M)



#### Semi-mega deals



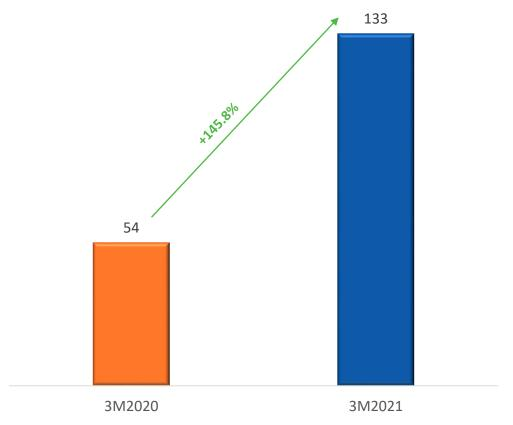


## **TECHNOLOGY ACTIVITY: TECHNOLOGY ACTIVITIES HIGHLIGHTS**

#### MADE-BY-FPT: ACCELERATING GROWTH FOR REVENUE

Made-by-FPT Software products recorded VND 133 billion in revenue, up 146% YoY.

#### Made-by-FPT Revenue



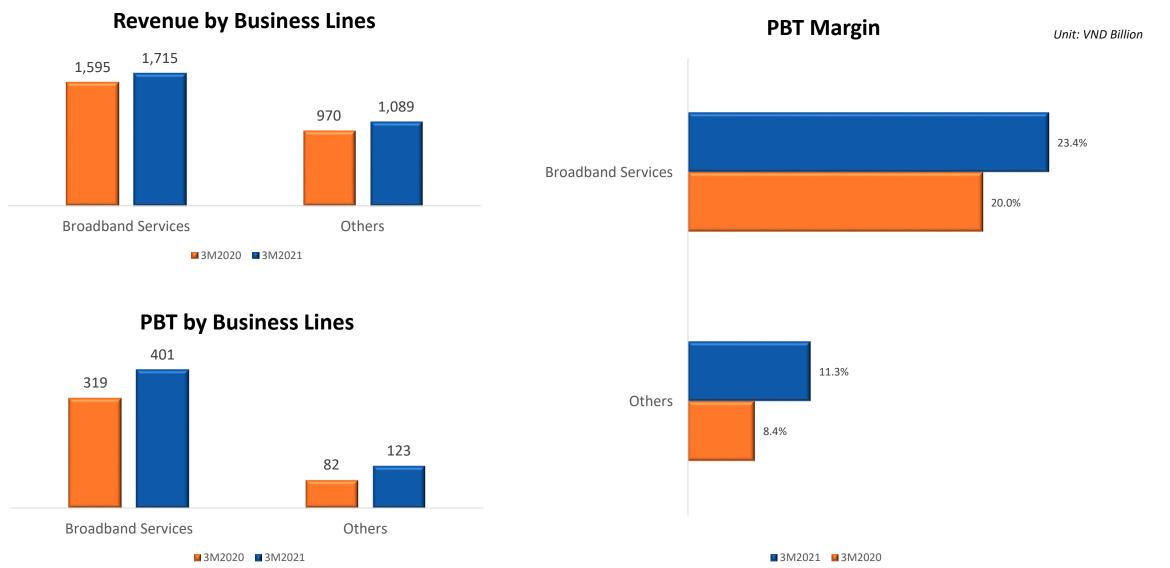
#### **INTERNAL DX: PHASE 1 OF DATA LAKE**

- FPT has completed the first phase of data lake project, helping the management keep track of financial data across global branches in near-realtime.
- In the next phase, non-financial data will be added to the system to accelerate our journey to become a digital enterprise.



## **TELECOM SERVICES: IMPROVED PROFIT MARGIN**

Thanks to the decrease in Q1's marketing expenses and profit from PayTV services, FPT recorded higher profit margin for Telecom Services





# **EDUCATION SECTOR: DEMAND FOR IT EDUCATION INCREASES**

Revenue from Education sector increased 57% to VND 698 billion in Q1, 2021.

#### **Education Revenue**

